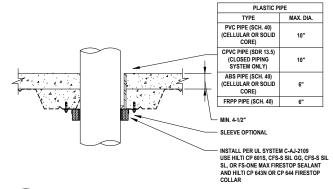
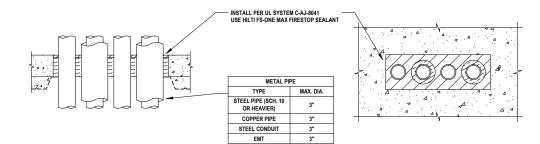


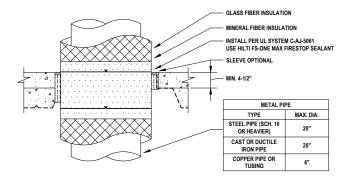
METAL PIPE THROUGH CONCRETE OVER METAL DECKING \(3-HR.) NOT TO SCALE M.3.3



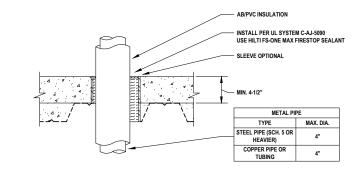
PLASTIC PIPE THROUGH CONCRETE OVER METAL DECKING 3 \(3-HR.) M.3.3 NOT TO SCALE



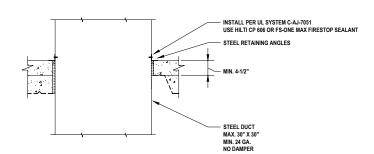
\MULTIPLE METAL PIPES THROUGH CONCRETE OVER METAL DECKING (3-HR.) NOT TO SCALE M.3.3



METAL PIPE WITH GLASS FIBER INSULATION THROUGH CONCRETE OVER METAL DECKING (3-HR.) M.3.3 NOT TO SCALE



METAL PIPE WITH AB/PVC INSULATION THROUGH CONCRETE 5 OVER METAL DECKING (3-HR.) M.3.3



METAL DUCT (WITHOUT DAMPER) THROUGH CONCRETE OVER METAL DECKING (3-HR.) M.3.3



MULTIPLE PENETRATIONS THROUGH CONCRETE OVER METAL DECKING (3-HR.) NOT TO SCALE M.3.3

1. Refer to the following specifications for firestopping. a. 07 84 00 Firestopping

b. 07 84 13 Penetration Firestopping

c. 22 00 00 Plumbing d. 23 00 00 HVAC

e. 26 00 00 Electrical

f. 27 06 37 Communication

For Quality Control requirements, refer to the Quality Control portion of the specification.

2. Details shown are typical details, containing general information only. Always refer to the full UL system detail for complete system requirements. If field conditions do not match requirements of details, approved alternate details shall be utilized. Design requirements, field conditions and dimensions need to be verified for compliance with the details, including but not limited to the following:

\* Fire Rating (F-Rating)

\* Temperature Rating (T-Rating)

\* Leakage Rating (L-Rating) \* Water Rating (W-Rating)

\* Annular Space

\* Percent Fill

\* Movement

\* Type and thickness of fire-rated construction.

3. If alternate details matching the field conditions are not available,  $\it manufacturer's\ engineering\ judgment\ drawings\ are\ acceptable.$ Contact Hilti Inc. for alternative systems or Engineering Judgment (800-879-8000) Drawings shall follow the International Firestop Council (IFC) Guidelines for Evaluating Firestop Systems Engineering Judgments.

4. References:

\* 2013 Underwriter's Laboratories Fire Resistance Directory, Volumes 1 & 2

\* NFPA 101 Life Safety Code

\* NFPA 70 - National Electric Code

\* All governing local and regional building codes 5. Firestop System installation must meet requirements of ASTM E-814 (UL 1479) tested assemblies that provide a fire rating equal to that of construction being penetrated.

6. All rated through-penetration assemblies shall be prominently labeled with a Hilti Firestop Label equipped with a QR code with the following information:

\*Warning! - Do Not Disturb

\*Through Penetration Firestop System

\* UL System # \* Product(s) used

\* Hourly Rating (F-Rating)

\* Installation Date

\*Contractor's Name

7. For outlet boxes requiring protection, use only Wall Opening Protective Materials, category CLIV as classified by Underwriter's Laboratories, Fire Resistance Directory (Volume 1.)

ייטר inform. אטוומאר. rature or fire ration on to trees.
Classification or to are up to date a linformation on the information on the second states of the sec

most current "Underwriter's

2. ε.

JOB NUMBER:

DRAWN: CHECKED:

ISSUE DATE:

REVISIONS:

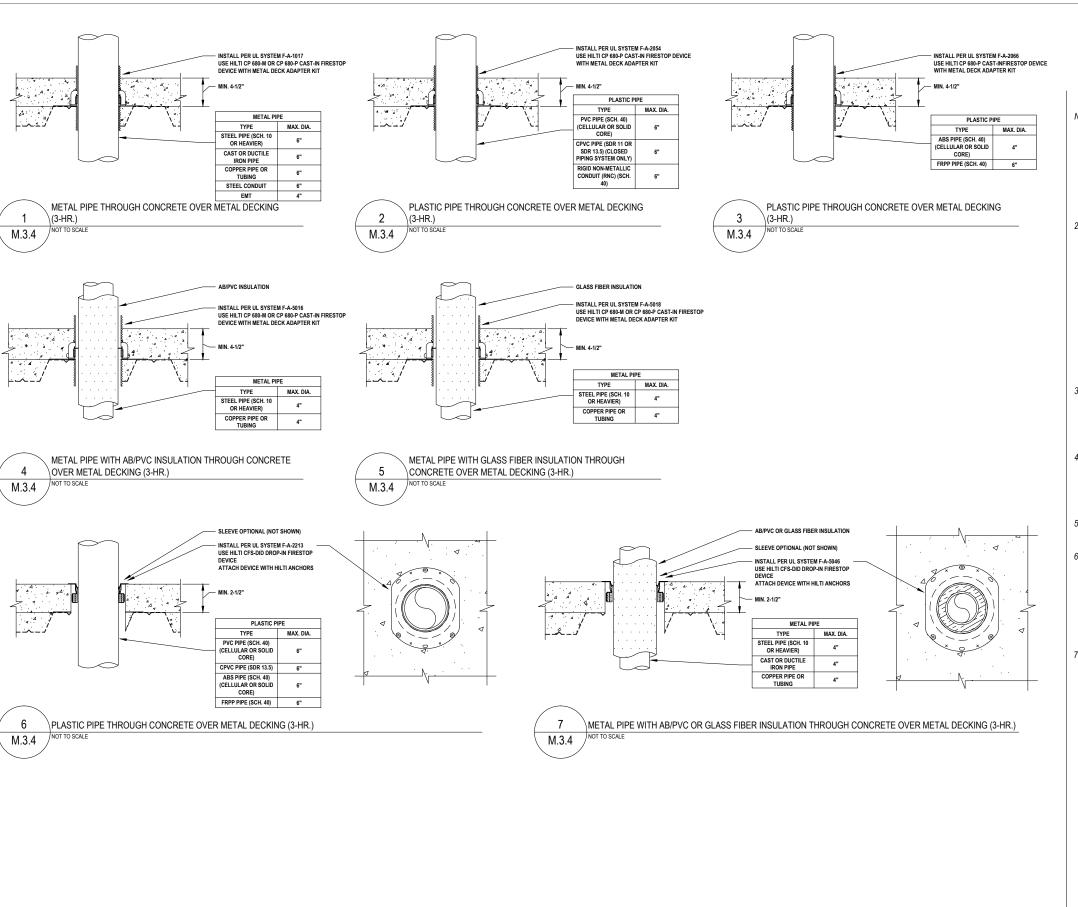
CONTENTS:

MECHANICAL PENETRATIONS CONCRETE OVER METAL DECK 3 HR.

SHEET NAME:

M.3.3

SHEET NUMBER:



1. Refer to the following specifications for firestopping.

a. 07 84 00 Firestopping b. 07 84 13 Penetration Firestopping

c. 22 00 00 Plumbing

d. 23 00 00 HVAC

e. 26 00 00 Electrical

f. 27 06 37 Communication

For Quality Control requirements, refer to the Quality Control portion of the specification

2. Details shown are typical details, containing general information only. Always refer to the full UL system detail for complete system requirements. If field conditions do not match requirements of details, approved alternate details shall be utilized. Design requirements, field conditions and dimensions need to be verified for compliance with the details, including but not limited to the following:

\* Fire Rating (F-Rating)

\* Temperature Rating (T-Rating) \* Leakage Rating (L-Rating)

\* Water Rating (W-Rating)

\* Annular Space

\* Percent Fill

\* Movement

\* Type and thickness of fire-rated construction.

3. If alternate details matching the field conditions are not available, manufacturer's engineering judgment drawings are acceptable. Contact Hilti Inc. for alternative systems or Engineering Judgment (800-879-8000) Drawings shall follow the International Firestop Council (IFC) Guidelines for Evaluating Firestop Systems Engineering Judgments.

4. References:

\* 2013 Underwriter's Laboratories Fire Resistance Directory, Volumes 1 & 2

\* NFPA 101 Life Safety Code

\* NFPA 70 - National Electric Code

\* All governing local and regional building codes 5. Firestop System installation must meet requirements of ASTM E-814 (UL 1479) tested assemblies that provide a fire rating

equal to that of construction being penetrated. 6. All rated through-penetration assemblies shall be prominently labeled with a Hilti Firestop Label equipped with a QR code with the following information:

\*Warning! - Do Not Disturb

\*Through Penetration Firestop System

\* UL System # \* Product(s) used

\* Hourly Rating (F-Rating)

\* Installation Date \*Contractor's Name

7. For outlet boxes requiring protection, use only Wall Opening Protective Materials, category CLIV as classified by Underwriter's Laboratories, Fire Resistance Directory (Volume 1.)

e with title block informat rapplication/system not n rature or fire ratings. to designer (delete this note after i 1. Any modification to these details. UL or Intertek Classification or tf 2. Details shown are up to date as 3. For additional information on the Laboratories Fire Resistance Dir 2. ε.

most current "Underwriter's

JOB	NUMBER

CHECKED: ISSUE DATE:

REVISIONS:

CONTENTS:

MECHANICAL PENETRATIONS CONCRETE OVER METAL DECK 3 HR.

SHEET NAME:

M.3.4

SHEET NUMBER: